

Didak Injection M. Emiel Van Hemeldonck Industrieweg1 2280 Grobbendonk

Brussel-Bruxelles Liège Science Park

Charleroi Rue du Bois Saint-Jean 12 Gent BE-4102 Seraing

Hasselt tel.: +32 4 361 87 00 Leuven fax: +32 4 246 02 32

Liège info@sirris.be www.sirris.be

> your reference your reference

our reference 20-2851 Rapport - Labtool

S210031 contact person Schoumaker Francine +32 477 841032

francine.schoumaker@sirris.be

Liège 22/06/2021

Rapport

Dear Sir,

please find attached the report concerning the compression tests on your products after oven aging.

We stay at your disposal for any complementary information.

Best regards,

F. Schoumaker Laboratory coordinator

M. Gasparini Laboratory manager

Remarks

The here-above tests results may be published or communicated provided 'test realised in Sirris' is mentioned. Test results are valid only for the tested samples as received.

All information provided by the customer (identification) to the laboratory is the responsibility of the customer

Recognized under application of the maw of 30 january 1947

page 1/7



TESTS REPORT Ref: 20-2851

Company: Didak


CONCERNING: Compression tests

Samples type: Injection moulded part

Receipt date: 16/02/21

Client (identification) reference: Series 2020

Series 2017



Sirris Reference: Idem

Samples conditioning:

According to the laboratory normal atmosphere: ISO 291

Temperature: 23°C - Humidity: 50%

Minimum of 48 hours in the laboratory atmosphere

Ageing specifications ISO 9142 cycle A. 15 hours at 40°C - 90% RH descent in 1 hour at -20°C 2 hours stabilisation at -20°C Rise to 70°C in 1 hour 4 hours stabilisation at 70°C - 50% RH and descent to 40°C in 1 hour.

Repeat the cycle to obtain 500-1500 and 2000 hours of ageing



Analysis

Compression tests

Methodology

Compression tests

Machine parameters

 $\label{eq:machine Shimadzu AG-Xplus} \mbox{Test speed : 2mm/min} \\ \mbox{Temperature : (Deg C) : } 23\pm2^{\circ}\mbox{C} \\ \mbox{Humidity(\%)} 50\pm5\% \\ \mbox{}$

The first tests are carried out on a 100kN capacity machine and the second tests are carried out on a 300kN

capacity machine.

The 100kN and 300kN load cell calibration certificate and the crosshead speed and displacement calibration certificates are valid and can be sent on request.

Machine and load cell: class 0.5 for the machine 100kN and class 1 for the machine 300kN

The assembly and methodology are the same for both machines.






Tests date

21 & 22/06/2021

Sampling

The tests are carried out on the injected part only. The uprights (supports and centring of the bricks) are removed with a band saw before the tests.



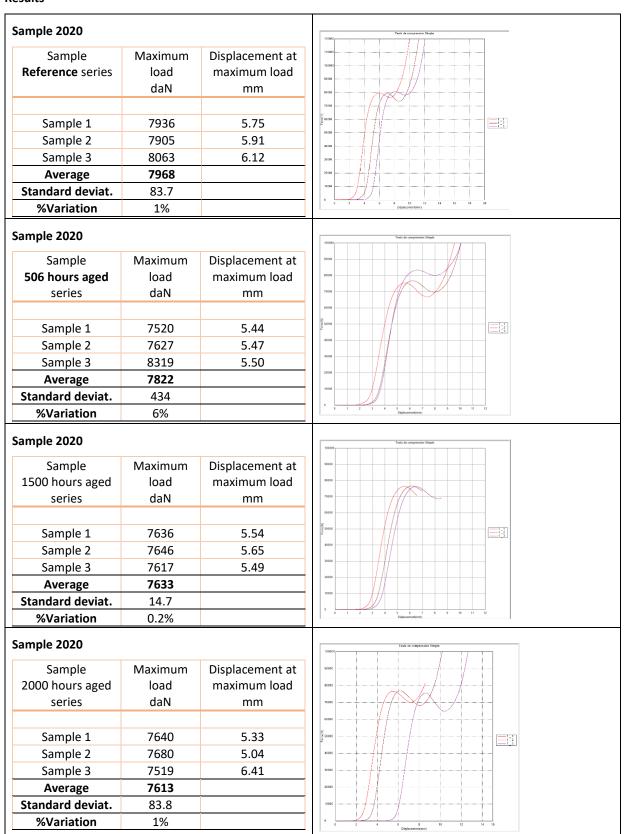


Operator

O. Dony

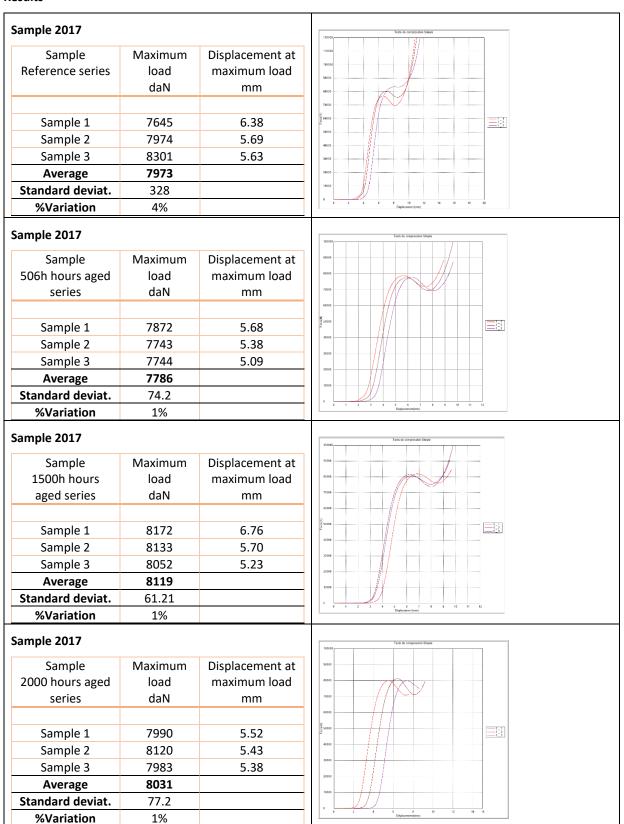


Results





Results



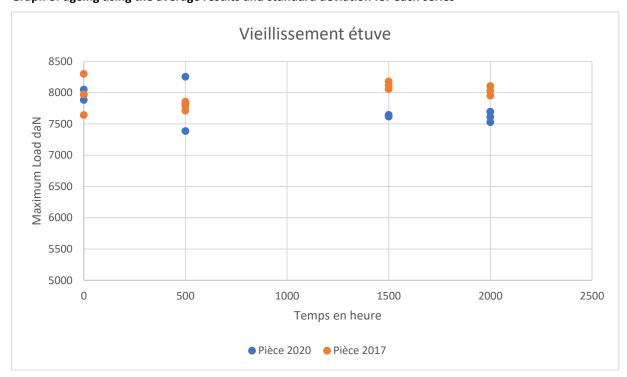


The values obtained are the loads and displacements before the collapse of a part of the walls. If we leave the machine running we observe that the load curve rises exceeds 25 tons. As our machine has a maximum capacity of 30T we stopped the test.

We found a crushing of the material but no failure.

Graph ageing

Graph of ageing using the average results and standard deviation for each series



Conclusions: The 2000 hour oven ageing has no real influence on the mechanical behaviour of the test piece. Overall and compared to the results on the references there is no great difference between the 2017 and 2020 parts. After 2000 hours ageing, although there is a slight difference in load from 1500 hours onwards, both parts crush and do not break, which means that both parts have not lost their apparent structural and mechanical integrity. (They did not become brittle)

Remark: Test results are valid only the tested samples as received